

2

5

9

10

11

12

13

15

16

17

18

20

21

22

23

24

25

26

27

29

31

HP Parts Reference Guide™

www.hp.com/go/hpparts

Electronic Accessories

able	(Interface)	
------	-------------	--

5063-1254	IEEE-1284 Bi-Tronics parallel cable - DB-25 (M) connector (type A) to 36 pin high (density IEEE-1284C (M) connector

(type C) - 3.0m (9.8ft) long

5063-1255 IEEE-1284 Bi-Tronics parallel cable - DB-25 (M) connector (type A) to 36 pin high density IEEE-1284C (M) connector

(type C) - 10m (33ft) long

C2946A IEEE-1284 Bi-Tronics parallel cable - DB-25 (M) connector (type A) to 36 pin high density IEEE-1284C (M) connector

(type C) - 3.0m (9.8ft) long

C2947A IEEE-1284 Bi-Tronics parallel cable - DB-25 (M) connector (type A) to 36 pin high density IEEE-1284C (M) connector

(type C) - 10m (33ft) long

C6680-80003 IEEE-1284 Bi-Tronics parallel cable - DB-25 (M) connector (type A) to 36 pin high density IEEE-1284C (M) connector

(type C) - 2.0m (6.6ft) long

Electronics/Power Supply

^-	ᆸ	-
	m	-

C4557-60022	Cable assembly - An 11 pin (F) connector to two 3 pin (F) connectors and a 7 pin (F) connector - 36.8cm (14.5 inches)
	long

long

C4557-80075 Carriage assembly flex cable - 40.3cm (15.9 inches) long

C5870-60140 Cable assembly - 12 pin (F) connector, 5 pin (F) connector, and 7 pin (F) connector - 43.9cm (17.3 inches) long

C6680-60002 Scanner motor cable

C6680-60057 Ribbon cable - Has 10 pin (M) connectors - 71.8cm (28.3 inches) long
C6680-80002 Ribbon cable - Has 26 pin (M) edge connectors - 15.5cm (6.1 inches) long

C6680-80010 Cable assembly - 16 pin (F) connector to 34.9cm (13.8 inch) cable with 3 pin (F) connector, 56.6cmn (22.3 inch) cable

with 3 pin (F) connector, 59.4cm (23.4 inch) cable with 7 pin (F) connector, and 61cm (24 inch) cable with 5 pin (F)

connector

C6680-80050 Scanner module trailing cable - Has 20 pin (M) edge connectors - 42.9cm (16.9 inches) long

PC Board

ıbly
١

C6409-60200 Paper encoder PCA - Controls operation of paper motor

C6409-60237 Ink cartridge carriage PC board

C6680-60202 Interconnect PC board

C7281-68001 Main logic PC board

Power Cord

8120-8879

8120-8880

19	8120-6260	Power cord (Black) -	18 AWG, 1.0m,	120V (3.3ft) long -	- Has straight (F) red	ceptacle - (For USA, (Canada, Taiwan, Latin
----	-----------	----------------------	---------------	---------------------	------------------------	------------------------	-----------------------

America, Saudi Arabia)

8120-6261 Power cord (Black) - 17 AWG, 1.0m (3.3ft) - Has straight (F) receptacle (For 240V in the UK and Ireland)

8120-6262 Power cord (Black) - 18 AWG 3-wire, 1.0m (3.3ft) - Has straight (F) receptacle - 240V Europe (except Denmark, Ireland

and Switzerland)

8120-8878 Power cord (Black) - 17 AWG, 1.0m (3.3ft) long - Has straight (F) receptacle (For 220V in Argentina)

Power cord (Black) - 17 AWG, 1.0m (3.3ft) long - Has straight (F) receptacle (For 240V in Australia)

Power cord (Black) - 17 AWG, 1.0m (3.3ft) long - Has straight (F) receptacle (For 220V in Chile)

Power cord (Black) - 17 AWG 3-wire, 1.0m (3.3ft) long - Has straight (F) receptacle (For 220V in Denmark)

8120-8882 Power cord (Black) - 17 AWG 3-wire, 1.0m (3.3ft) long - Has straight (F) receptacle (For 240V in the UK, Hong Kong,

Singapore, and Ireland)

8120-8883 Power cord (Black) - 17 AWG, 1.0m (3.3ft) long - Has straight (F) receptacle (For 220V in Israel)

28 8120-8884 Power cord (Black) - 17 AWG, 1.0m (3.3ft) long - Has straight (F) receptacle (For 220V in Korea)

8120-8885 Power cord (Black) - 17 AWG 3-wire, 1.0m (3.3ft) long - Has straight (F) receptacle (For 220V in Switzerland)

Power cord (Black) - 17 AWG 3-wire, 1.0m (3.3ft) long - Has straight (F) receptacle (For 240V in South Africa, Israel,

and India)

8121-0564 Power cord (Black) - 2.0m (6.6ft) long - Has straight (F) receptacle (For 240V in India)





HP Parts Reference Guide™

www.hp.com/go/hpparts

Electronics/Power Supply

Power	M	loc	lu	le
-------	---	-----	----	----

0950-2880 Power supply module (Delta ADP-45TB) - 100-240VAC input, 50/60Hz, 1.0A max, 82-111VA, requires separate AC

power cord - 18VDC output, 2.23A, 45 watts

0950-3807 Power supply module (Delta ADP-40RB) - 100-240VAC input, 50/60Hz, 1.0A, 76VA, requires separate AC power cord -

18VDC output, 2.23A, 40 watts

External Case Parts

C7281-60003	PSC 500 Control panel bezel (English) - Installed over the control panel
C7281-60036	PSC 500 Control panel bezel (Spanish) - Installed over the control panel
C7281-60037	PSC 500 Control panel bezel (Portuguese) - Installed over the control panel
C7281-60038	PSC 500 Control panel bezel (German) - Installed over the control panel
C7281-60039	PSC 500 Control panel bezel (French) - Installed over the control panel
C7281-60040	PSC 500 Control panel bezel (Swedish) - Installed over the control panel
C7281-60041	PSC 500 Control panel bezel (Finnish) - Installed over the control panel
C7281-60042	PSC 500 Control panel bezel (Danish) - Installed over the control panel
C7281-60043	PSC 500 Control panel bezel (Norwegian) - Installed over the control panel
C7281-60044	PSC 500 Control panel bezel (Italian) - Installed over the control panel
C7281-60045	PSC 500 Control panel bezel (Dutch) - Installed over the control panel

Button

45	C7281-40005	Copy button (Green)
46	C7281-40006	Scan button (Blue)
47	C7281-40007	Cancel button (Red)

Control Panel

48 C6680-60082 Control panel (Keypad) assembly - Does NOT include cable

Cover

49 C7281-60002 Top cover (Document cover) assembly - Includes cover, foam pad, and hinge

Door

50 C6680-60014 Pen access door assembly - Lift up access door for changing print cartridges - Includes door and latch

C6680-60065 Rear paper jam cleanout door assembly

Door Kit

Rear cleanout door assembly kit - Paper jam cleanout door - For CREW program only

C6680-60070

52

54

53 C4557-40118 Rubber foot

Hinge

C6680-40101 Hinge - For the top cover (Document lid) on the scanner

Panel

55 C6680-40021 Left side panel
 56 C6680-40022 Right side panel
 57 C6680-40026 Rear panel

Other Accessories

CD-ROM (Support)

C6680-10020 Service manual on CD-ROM for printer/scanner/copier 500 series, color copier 160/170/260/270 and OfficeJet R series



C6615AL

C6615AN

C6615DA

HP Parts Reference Guide™ www.hp.com/go/hpparts

Oth

her Accessories	
Cartridge	
C6615NA	No. 15 black ink print cartridge - 25 ml ink (USA)
C6615NE	No. 15 black InkJet cartridge - 14ml (Europe)
C6615NL	No.15 black ink print cartridge - 25 ml ink (for Latin America)
C1823A	Tri-color ink print cartridge - Prints approximately 475 pages based on 13.5% total density (4.5% for each colors) on a 8 inch by 10 inch print area (for USA)
C1823D	New Part for C1823A
C1823AA	Tri-color ink print cartridge - Prints approximately 475 pages based on 13.5% total density (4.5% for each colors) on a 8 inch by 10 inch print area (for Asia/Pacific)
C1823AC	Tri-color ink print cartridge - Prints approximately 475 pages based on 13.5% total density (4.5% for each colors) on a 8 inch by 10 inch print area (for Canada)
C1823AE	Tri-color ink print cartridge - Prints approximately 475 pages based on 13.5% total density (4.5% for each colors) on a 8 inch by 10 inch print area (for Europe)
C1823AL	Tri-color ink print cartridge - Prints approximately 475 pages based on 13.5% total density (4.5% for each colors) on a 8 inch by 10 inch print area (for Latin America)
C1823D	Tri-color ink print cartridge - Prints approximately 360 pages based on 13.5% total density (4.5% for each color) on a 8 inch by 10 inch print area (for USA)
C1823DA	Tri-color ink print cartridge - Prints approximately 360 pages based on 13.5% total density (4.5% for each color) on a 8 inch by 10 inch print area (for Asia/Pacific)
C1823DC	Tri-color ink print cartridge - Prints approximately 360 pages based on 13.5% total density (4.5% for each color) on a 8 inch by 10 inch print area (for Canada)
C1823DE	Tri-color ink print cartridge - Prints approximately 360 pages based on 13.5% total density (4.5% for each color) on a 8 inch by 10 inch print area (for Europe)
C1823DL	Tri-color ink print cartridge - Prints approximately 360 pages based on 13.5% total density (4.5% for each color) on a 8 inch by 10 inch print area (for Latin America)
C1823G	Tri-color ink economy print cartridge - Prints approximately 180 pages based on 13.5% total density (4.5% for each color) on a 8 inch by 10 inch print area (for USA)
C1823GA	Tri-color ink economy print cartridge - Prints approximately 180 pages based on 13.5% total density (4.5% for each color) on a 8 inch by 10 inch print area (for Asia/Pacific)
C1823GE	Tri-color ink economy print cartridge - Prints approximately 180 pages based on 13.5% total density (4.5% for each color) on a 8 inch by 10 inch print area (for Europe)
C1823GL	Tri-color ink economy print cartridge - Prints approximately 180 pages based on 13.5% total density (4.5% for each color) on a 8 inch by 10 inch print area (for Latin America)
C1823T	Tri-color ink cartridges (2 pack of C1823D) - Each prints approximately 360 pages on 13.5% total density (4.5% for each color) on a 8 inch by 10 inch print area (for USA)
C1823TA	Tri-color ink cartridges (2 pack of C1823D) - Each prints approximately 360 pages on 13.5% total density (4.5% for each color) on a 8 inch by 10 inch print area (for Asia/Pacific)
C1823TE	Tri-color ink cartridges (2 pack of C1823D) - Each prints approximately 360 pages on 13.5% total density (4.5% for each color) on a 8 inch by 10 inch print area (for Europe)
C1823TL	Tri-color ink cartridges (2 pack of C1823D) - Each prints approximately 360 pages on 13.5% total density (4.5% for each color) on a 8 inch by 10 inch print area (for Latin America)
C6618AN	Tri-color ink cartridges (2 pack of C1823D) - Each prints approximately 360 pages on 13.5% total density (4.5% for each color) on a 8 inch (20.3cm) by 10 inch (25.4cm) print area (for USA) NO LONGER SUPPLIED
C6615AA	No.15 black ink print cartridge - 21 ml ink (for Asia/Pacific)
C6615AC	No.15 black ink print cartridge - 21ml ink (for Canada) NO LONGER SUPPLIED
C6615AE	No.15 black ink print cartridge - 21 ml ink (for Europe)

© 2004 Hewlett-Packard

No.15 black ink print cartridge - 21 ml ink (for Latin America)

No.15 black ink print cartridge - 21ml ink (for USA)

No.15 black ink print cartridge - 25 ml ink (Asia Pacific)

NO LONGER SUPPLIED



HP Parts Reference Guide™

www.hp.com/go/hpparts

Other Accessories

Ca		

86

89

C6615DC No.15 black ink print cartridge - 25 ml ink (Canada) No.15 black ink print cartridge - 25 ml ink (Europe) C6615DE

C6615DL No.15 black ink print cartridge - 25 ml ink (Latin America)

No.15 black ink print cartridge - 25 ml ink (for USA)

Lubricant

C6615DN

6040-0788 Silicon grease in a syringe

Return Kit

5183-5268 Return kit with box and instructions - For returning defective Thermal InkJet (TIJ) 2.5 InkJet cartridges covered under the

CREW program - For USA

Return kit with box and instructions - For returning defective Thermal InkJet (TIJ) 2.5 InkJet cartridges covered under the 5184-2833

CREW program - For use outside of the USA

Other Internal Parts

95

97

99

101

102

C4557-40128 Left backBone brace - Provides support for backBone

C4557-40130 Left wall brace - Provides support for left wall

Right backbone brace - Installed on right side of printer base to provide support for backbone

Chassis

C6680-40020 Middle chassis - Covers printer mechanism and provides the mounting platform for the scanner/control panel assembly

Ferrite Assembly

C5870-40020

9170-1655 Ferrite core

9170-1821 Ferrite core - Attaches to the control panel ribbon cable 100 C6680-80042 Ferrite core - Attaches to the scanner ribbon cable

Frame

C5870-40039 Wing frame - Chassis for in/out tray components

C6680-40053 Latch (Wavy slot) - Allows the scanner assembly to pivot upward when opening the pen access door

Shield

103 C4557-00038 Paper motor ESD shield 104 Main PC board shield (Upper) C6680-00041 105 C6680-60058 Main PC board shield (Lower)

Spring

C6680-80020 Door spring - Connects to the pen access door and holds the door open when changing the print cartridges

Paper Tray Parts

Cam

C4557-40034 Drawer cam - Short, spring loaded lever attached to the base of the wing frame - Used to draw input tray into position

Channel

172 C5870-00006 Width adjust channel

Door

174

173 C4557-40026 Output door - Separates output media from input media

Drawer Kit

C6680-60078 Paper input tray assembly kit (Complete - Purple) - Plugs into front paper output tray assembly - Entire assembly - For

CREW program only



C3832A C3835A

HP Parts Reference Guide™ www.hp.com/go/hpparts

Pap	er Tray Parts	
(Guide	
175	C5870-40037	Length adjuster - Media input length adjuster NO LONGER SUPPLIED
176	C6409-40034	Left wall pusher - Pushes against left side of media to maintain correct edge alignment
177	C6410-40005	Width adjust (Purple) - Holds media against right wall of input tray
L	_ever	
178	C6411-40006	Banner lever - Used to choose either single sheet paper or continuous feed (Banner) paper NO LONGER SUPPLIED
F	Pad	
179	C4557-80027	Length adjust pad (Poron) - Mounted under the fine length adjuster
F	Panel	
180	C4557-40098	Paper tray left inner panel (Left cheek cap)
181	C4557-40099	Paper tray right inner panel (Right cheek cap) NO LONGER SUPPLIED
182	C4557-40116	Paper tray left outer panel (Left cheek)
183	C5870-40019	Paper tray right outer panel (Right cheek)
S	Spring	
184	C4557-00012	Right wing spring - Applies pressure to right wing during paper output NO LONGER SUPPLIED
	C6409-00017	New Part for C4557-00012
185	C4557-00029	Left wall spring (Front) - Holds left wall assembly in position
186	C4557-00030	Left wall spring (Rear) - Provides pressure against media
187	C4557-00031	Paper length adjuster spring - Provides tension for paper input length adjuster
	C6455-00011	New Part for C4557-00031
188	C4557-00035	Paper pusher spring - Maintains alignment in paper tray
189	C4557-20020	Envelope spring - Holds envelopes in position for picking
190	C6409-00017	Wing torsion spring - Provides pressure on the wing during paper output NO LONGER SUPPLIED
9	Stop	
191	C6410-40006	Fine paper length adjuster (Purple) - Holds paper firmly against the back of the paper input tray NO LONGER SUPPLIED
7	Tray	
192	C4557-60049	Paper input tray pressure plate
193	C5870-40028	Paper input tray base - Does not include the pressure plate assembly
1	ray Assembly	
194	C5870-60081	Paper input tray assembly (partial) - Includes only base of tray and pressure plate assembly
195	C6410-60005	Paper input tray assembly (complete) - Entire assembly - Purple
196	C6411-60004	Paper tray left side assembly (Left cheek assembly) - Includes left cheek, banner PCA and cable assembly, banner switch lever NO LONGER SUPPLIED
۷	Ving	
197	C4557-40024	Left wing - Holds printed paper after being ejected
198	C4557-40025	Right wing - Holds printed paper after being ejected
Pap	er and Other Med	dia
F	Film (Transparency)
	000004	D ' 11111

© 2004 Hewlett-Packard

Premium InkJet transparency film - A4 size (21.0cm x 29.7cm) - 20 sheets per package

Premium InkJet transparency film - A4 size (21.0cm x 29.7cm) - 50 sheets per package

6



HP Parts Reference Guide™

www.hp.com/go/hpparts

Paper and Other Media

Film (Transparency)

C6053A Premium InkJet rapid-dry transparencies - A4 size (21.0cm x 29.7cm) - 50 sheets per package

NO LONGER SUPPLIED

C3828A Premium InkJet transparency film - A size (8.5 x 11-inches) - 20 sheets per package
C3834A Premium InkJet transparency film - A size (8.5 x 11-inches) - 50 sheets per package
C6051A Premium InkJet rapid-dry transparencies - A size (8.5 x 11-inches) - 50 sheets per package

NO LONGER SUPPLIED

Iron-On Transfers

C6050A Iron-on T-shirt transfers - A4 size (21.0cm x 29.7cm) - 10 sheets per package

Q1974A Iron-on Transfers for Color Fabric - A size (8.5 x 11-inches) - Six per sheet

C6049A Iron-on T-shirt transfers - A size (8.5 x 11-inches) - 10 sheets per package

Paper

C6042A Greeting card paper pack (White) - A4 size (21.0cm x 29.7cm) - Includes 20 sheets and 20 envelopes

Q1787A Ivory linen half fold Greeting Card - A size (8.5 x 11-inches) - 20 cards
Q1788A White linen half fold Greeting Card - A size (8.5 x 11-inches) - 20 cards

C1812A Greeting card paper pack (White) - A size (8.5 x 11-inches) - Includes 20 sheets and 20 envelopes

C6828A Greeting card paper pack (White) - A size (8.5 x 11-inches) - Felt textured - Includes 20 sheets and 20 envelopes

Paper (Banner)

C1820A Banner paper - A size (8.5 x 11-inches) - 24 lb - Perforated for easy separation - 100 sheets per pack

Paper (Glossy)

C6818A Professional glossy InkJet brochure and flyer paper - A4 size (21.0cm x 29.7cm) - Glossy on both sides - 50 sheets per

box

Q1987A Glossy brochure and flyer paper - A size (8.5 x 11-inches) - 150 sheets per package

C6045A Glossy greeting cards - A4 size (21.0cm x 29.7cm) - 10 scored glossy cards and envelopes

Glossy greeting cards - A size (8.5 x 11-inches) - 10 scored glossy cards and envelopes

C6817A Professional glossy InkJet brochure and flyer paper - Glossy on both sides - A size (8.5 x 11-inches) - 50 sheets per box

Paper (InkJet Photo)

C6983A Photo quality InkJet paper - With two sided semi-gloss finish - A size (8.5 x 11-inches) - 25 sheets per package

C7006A Photo quality InkJet paper - A4 size (21.0cm x 29.7cm) - Has two sided semi-gloss finish - 25 sheets per package

Paper (InkJet)

51634Z InkJet non-glossy LX paper - A4 size (21.0cm x 29.7cm) - 200 sheets per package
C1825A Bright white InkJet paper - A4 size (21.0cm x 29.7cm) - 500 sheets per package

C1853A Premium InkJet heavyweight paper - A4 size (21.0cm x 29.7cm) - Coated on both sides - 100 sheets per package

C5977A Bright white InkJet paper - A4 size (21.0cm x 29.7cm) - 200 sheets per package
C5977B Bright white InkJet paper - A4 size (21.0cm x 29.7cm) - 250 sheets per package
51634Y InkJet non-glossy LX paper - A size (8.5 x 11-inches) - 200 sheets per package
C1824A Bright white InkJet paper - A size (8.5 x 11-inches) - 500 sheets per package
C5976A Bright white InkJet paper - A size (8.5 x 11-inches) - 200 sheets per package
C5976B Bright white InkJet paper - A size (8.5 x 11-inches) - 250 sheets per package

Paper (Matte)

C6955A Professional and flyer paper (Matte) - A size (8.5 x 11-inches) - 50 sheets

Paper (Photo)

C1847A Photo paper - A4 size (21.0cm x 29.7cm) - 20 sheets per package

C6765A Photo paper - A4 size (21.0cm x 29.7cm) - 20 sheets per package (Asia)

C6831A Premium plus glossy InkJet photographic paper - A size (8.5 x 11-inches) - 20 sheets per package



HP Parts Reference Guide™

www.hp.com/go/hpparts

Paper and Other Media

Paper (F	Photo)
----------	--------

C6944A Premium plus glossy InkJet photographic paper - 10.2cm (4in) x 15.2cm (6in) - 20 sheets per package
C6950A Premium Plus matte inkjet photographic paper - A size (8.5 x 11-inches) - 20 sheets per package

C6950AC Premium Plus matte photographic paper - A size (8.5 x 11-inches) - 20 sheets per package - For Canada only

C7040A Glossy premium photo paper - A4 size (21.0cm x 29.7cm)

C7896A Glossy Photo Paper - A size (8.5 x 11-inches) - 50 sheets per box
C7897A Glossy photo paper - A4 size (21.0cm x 29.7cm) - 50 sheets

C7898A Glossy photo paper - A4 size (21.0cm x 29.7cm) - 20 sheets per box (Japan)

Q1935A Premium Plus Glossy Photo paper with tab - 10.0cm (3.9in) x 15.0cm (5.9in) finished size - 10.0cm (3.9in) x 16.3cm

(6.4in) with tab - 20 sheets per package

Q1951A Colorfast Photo Paper - A4 size (21.0cm x 29.7cm) - 20 sheets (Asia/Pacific)
Q1969A Premium Plus Glossy Photo paper - 10.2cm (4in) x 15.2cm (6in) - 60 sheets
Q1971A Premium Plus Glossy Photo paper - 10.2cm (4in) x 15.2cm (6in) - 100 sheets

Q1977A Premium Plus glossy photo paper with tab - 10.2cm (4in) x 15.2cm (6in) finished size - 10.2cm (4in) x 16.5cm (6.5in)

with tab - 20 sheets per package

Q1978A Premium Plus glossy photo paper with tab - 10.2cm (4in) x 15.2cm (6in) finished size - 10.2cm (4in) x 16.5cm (6.5in)

with tab - 60 sheets per package

Q1979A Premium plus glossy photo paper with tab - 10.0cm (3.9in) x 15.0cm (5.9in) finished size - 10.0cm (3.9in) x 16.3cm

(6.4in) with tab attached - 20 sheets

Q1980A Premium plus glossy photo paper with tab - 10.0cm (3.9in) x 15.0cm (5.9in) finished size - 10.0cm (3.9in) x 16.3cm

(6.4in) with tab attached - 60 sheets

Q1988A Premium Glossy Photo Paper - 10.2cm (4in) x 15.2cm (6in) - 20 sheets

Q1989A Premium Glossy Photo Paper - 10.2cm (4in) x 15.2cm (6in) - 60 sheets

Q1988A New Part for Q1989A

 Q1990A
 Premium Glossy Photo Paper - 10.2cm (4in) x 15.2cm (6in) - 100 sheets

 Q1991A
 Premium Glossy Photo Paper - 10.0cm (3.9in) x 15.0cm (5.9in) - 20 sheets

 Q1992A
 Premium Glossy Photo Paper - 10.0cm (3.9in) x 15.0cm (5.9in) - 60 sheets

Q1993A Premium Photo Matte Paper - A size (8.5 x 11-inches) - 15 sheets

Q1994A Premium Photo Matte Paper - A size (8.5 x 11-inches) - 50 sheets

C6040A Premium glossy photo paper - A4 size (21.0cm x 29.7cm) - 15 sheets per package (Europe, Brazil, and Argentina)

C1846A Photo paper - A size (8.5 x 11-inches) - 20 sheets per package

C6039A Premium glossy photo paper (Fast dry time) - A size (8.5 x 11-inches) - 15 sheets per package

Paper (Semi-Glossy)

Q1976A Semi-gloss photo paper - A size (8.5 x 11-inches) - 75 sheets

Paper (Textured)

C6829A Felt Textured Greeting card paper pack (White) - A4 size (21.0cm x 29.7cm) - Includes 20 sheets and 20 envelopes per

box

Stickers

C6822A Round re-stickable InkJet stickers - HP bright white 6.35cm (2.5in) round stickers with 3M 'Post-it' adhesive - A size (8.5

x 11-inches) - 10 sheets per package with nine stickers per sheet

C6823A Square re-stickable InkJet stickers - HP bright white 6.35cm (2.5in) square stickers with 3M 'Post-it' adhesive - A size

(8.5 x 11-inches) - 10 sheets per package with nine stickers per sheet

Print Mechanism Parts

Adjuster

C6409-40021 Carriage rod adjuster - Used to support and align the carriage rod (2 used) - This item should be replaced only by

trained, experienced service personnel

NO LONGER SUPPLIED





HP Parts Reference Guide™

www.hp.com/go/hpparts

Print Mechanism Parts

Bac	kbone
-----	-------

C6409-00013 BacKBone - Large metal item where the main logic PCA and the carriage drive motor are mounted - This item should be

replaced only by trained, experienced service personnel

Belt

200

201

202

203

204

205

206

208

209

210

213

215

216

217

218

219

220

221

C4557-40049 Carriage drive belt - Moves printhead side to side

NO LONGER SUPPLIED

C2145-00037 ESD blade - Installed between cartridge and carriage PCA ESD blade - Installed between cartridge and carriage PCA

Bracket

C5870-00010 Paper motor mounting bracket

C6409-40040 Pick cam - Controls pressure plate and lever

NO LONGER SUPPLIED

Carriage

C6409-40031 Ink cartridge carriage

C6409-60003 Ink cartridge carriage assembly - This item should be replaced only by trained, experienced service personnel

Clip

C4557-00043 Paperclip - Holds upper paper guide pinch rollers in place

Encoder

C4557-80019 Paper motor encoder disk

Flag

C5870-40024 OOPS flag - Media sensor - Mounts on the top right edge of the upper paper guide

C6680-40001 A4 flag - Media sensor - Mounts on the top left edge of the upper paper guide

Gear

211 C4557-40007 Pick gear

212 C4557-40021 Feed roller idler gear

> C4557-40095 Encoder gear

214 C4557-40102 Feed roller cluster gear

Guide

C4557-40013 Rear paper guide - Guides media through rear of printer C4557-40020

Lower guide - Platform for seperator peg, spring and pad

C4557-40121 Paper encoder disk guide

C6409-40022 Upper paper guide - Guides media through paper path

NO LONGER SUPPLIED

C4557-40042 Plastic latch (Y-shaped) - Used in conjuction with the knob to hold the rear paper cleanout door assy in place

C4557-60045 Cartridge latch (Black) - Holds black ink cartridge in place

NO LONGER SUPPLIED

C4557-60046 Cartridge latch (Color) - Holds color ink cartridge in place

Lever

222 C4557-00037 Pressure plate lever - Transfers upward pressure from the separator lifter to the kicker

223 C5870-40022 Paper pusher - Small, spring loaded lever attached to pivot - Pushes against left side of paper to maintain right edge

alignment

Lifter

224 C4557-40063 Separator lifter - Used to lift the separator peg



247

248

249

250

C2145-00033

C4557-00009

C4557-00011

C4557-00017

HP Parts Reference Guide™

www.hp.com/go/hpparts

Print Mechanism Parts

FIII	it wechanisii F	arts
L	_ink	
225	C4557-40084	Pivot link
	C6429-60025	New Part for C4557-40084
I	Motor	
226	C4557-60003	Carriage motor assembly (Includes pulley)
227	C6409-60004	Paper advance motor
F	Paper Stacker	
228	C4557-40016	Kicker - Restacks paper in stack after top sheet is picked
F	Pin	
229	C4557-40085	Link pin - Small plastic piece
	C6429-60025	New Part for C4557-40085
230	C5870-40029	Separator peg
F	Plate	
231	C6409-40028	Belt Attachment Plate - Mounted to back of Ink Cartridge Carriage Assembly - Used to attach the Carriage Drive Belt
F	Retainer	
232	C4557-00024	Ferrite retainer - Holds head drive flex cable ferrite
233	C4557-20026	Felt retainer - Holds the lubricating felt to the side of the carriage
F	Rod	
234	C6409-20004	Carriage rod - Shaft that the carriage assembly rides on - This item should be replaced only by trained, experienced service personnel
F	Roller	
235	C4557-20002	Pinch roller - Provides downward pressure on media as it passes by upper paper guide
236	C4557-40015	Rear roller (Black) - Between paper and rear paper guide NO LONGER SUPPLIED
237	C4557-60025	Pivot feed roller - Shaft with 4 hard rollers - Does not include other items such as gear or encoder
238	C5870-40030	Postscan roller - Shaft with 2 rollers - Mounts on underside of the lower ADF chassis
239	C5870-60092	Pickup roller assembly - Shaft with large rollers, gear, and 2 bearings - Picks paper from paper input tray - Available for trade sales in Europe and Asia/Pacific - Available for authorized service centers only in USA
240	C6409-60037	Pivot feed roller assembly - Shaft with small rollers and paper encoder - This item should be replaced only by trained, experienced service personnel
241	C6426-60049	Pickup roller - Shaft with large rollers - Does not include other items such as gear or bearings
9	Separator	
242	C4557-60011	Separator pad
5	Shaft	
243	C4557-20027	Cartridge latch shaft near top of carriage - Used to hold cartridge latches in place
5	Shift Plate	
	C6455-60057	Shift plate assembly - Five plastic gears held in a two piece plastic frame - Attaches to feedroller assembly
5	Slide	
245	C5870-40036	Integrated slider for carriage assembly
9	Snap	
246	C4557-40150	Pivot snap - Used to hold pivot to pick feed roller shaft
9	Spring	
l	00115	50D - 1 - 1 - 50D - 1 - 1 - DO - 1

© 2004 Hewlett-Packard

Separator spring - Provides pressure between separator assembly and the center drive roller

ESD spring between ESD blade and carriage PCA

Belt tension spring - Provides tension for carriage belt

Drawer spring - Holds input drawer in place



P

Prir	nt Mechanism Pa	arts
5	Spring	
251	C4557-00018	Encoder spring - Provides tension for encoder strip
252	C4557-00033	Link spring - Provides tension to shaft of pick cam gear
253	C4557-20003	Rear roller spring - Flexible axle for rear roller
254	C4557-20007	Pinch spring - Provides tension on upper paper guide
255	C4557-20009	Latch spring - Provides friction for rear access door knob
256	C4557-20024	Shifter spring - Provides tension on the pivot
257	C4557-20028	EOR tension spring - Maintains tension on wear strip
258	C5870-20002	Paper stacker (kicker) spring
5	Strip	
259	C4557-80001	Encoder strip - Clear strip with position marks - Used by the sensor in the carriage assembly to determine position
260	C5870-00004	Wear strip - Long, spring loaded strip mounted in top of backbone - Used to ensure smooth ink cartridge carriage motion
5	Support	
261	C6409-00008	Upper paper guide support - Base for upper paper guide NO LONGER SUPPLIED
1	Turnaround Asser	mbly
262	C4557-60109	Turnaround assembly - Provides carriage belt tension - Does not include spring
١	V asher	
263	C4557-80002	Felt washer - Used to lubricate the carriage rod
Sca	nner Assembly	Parts
E	Base	
264	C6680-60059	Scanner base assembly - Includes base and both ribbon cables
E	3elt .	
265	C6680-80070	Scanner belt - Moves the scanner module back and forth under the scanner glass
E	Bezel	
266	C6680-40050	Scanner bezel - Top part of the scanner assembly - The scanner glass mounts in this bezel NO LONGER SUPPLIED
(Cable	
267	C6680-60002	Scanner motor cable
268	C6680-60057	Ribbon cable - Has 10 pin (M) connectors - 71.8cm (28.3 inches) long
269	C6680-80050	Scanner module trailing cable - Has 20 pin (M) edge connectors - 42.9cm (16.9 inches) long
	NI A	

Glass Assembly		
270	C6680-60020	Scanner glass assembly - Glass plate on which the documents are placed to be scanned - Mounts in the scanner bezel

C6680-60020

271	C6680-60026	Scanner belt idler assembly - Maintains scanner belt tension

NO LONGER SUPPLIED

Module

Idler

272	C6688-60003	Scanner module assembly - Moves along scanner slider rod to scan documents

Motor

273	C6680-60023	Motor and gear assembly - Drives scanner module - Does not include motor cable	
-----	-------------	--	--

Rod C6680-20070

•	C0000-20070	Scariner siluer rou .	- Scariner module m	oves along this rou

Spring

275	C6680-80074	Idler spring - Provides tension for the scanner belt idler assembly
-----	-------------	---





HP Parts Reference Guide™

www.hp.com/go/hpparts

Scanner Assembly Parts

Support

6 C6680-40009 Glass assembly support - Retains the scanner glass inside the scanner bezel

NO LONGER SUPPLIED

Service Station Parts

Absorber

C5870-80007 Spittoon sponge - Absorbs excess ink from cartridges

Bonnet

C5870-40016 Service station bonnet - Top cover of the spittoon - Has cutout for pallet/link assembly

Clip

278

280

281

283

284

285

287

289

279 C5870-00002 Service station ESD grounding clip

Gear

C4557-40079 Transfer gear (Double gear)
C5870-40017 Cluster gear (Large gear)

Matau

282 C5870-60004 Service station motor assembly - Includes PC board and gear

Pallet

C6426-60054 Pallet/link assembly - Installed between spittoon and sled cap assembly - Mounting platform for the wiper and capping

systems parts

Shaft

C4557-40066 Drive shaft with molded gears on each end - Inside the service station spittoon assembly

04557 00040

C4557-60013 Sled cap assembly - Top cover of the service station assembly - Includes print cartridge caps (gaskets which keep the

cartridges from drying out when not printing)

Snap

Sled

286 C4557-40069 Cap snap - Installed between pallet/link assembly and sled cap assembly - Used to hold the cap spring

Spittoon

C5870-40014 Spittoon base - The bottom of the service station assembly

Spring

288 C4557-00026 Cap spring - Provides pressure to cap parked print cartridges

Vent

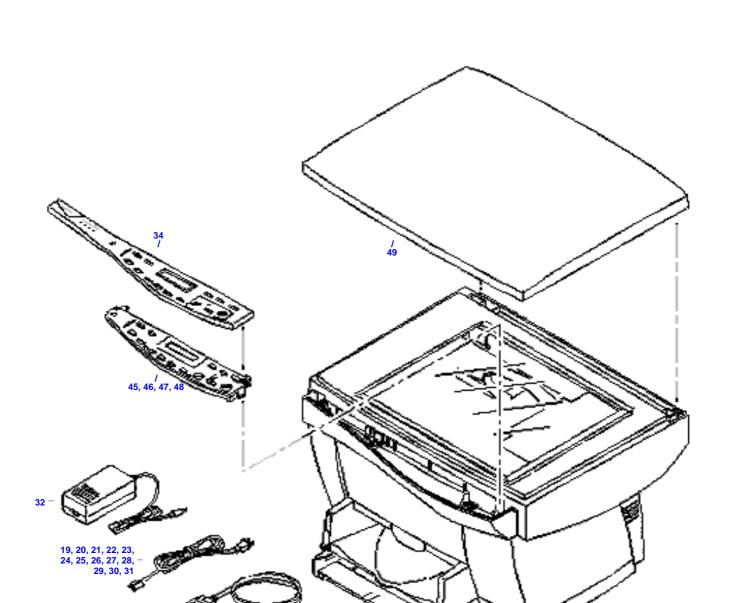
C4557-40068 Cap vent - For equalizing the print cartridge capping pressure

Wiper

290 C4557-60014 Wiper assembly - Metal base with plastic wipers

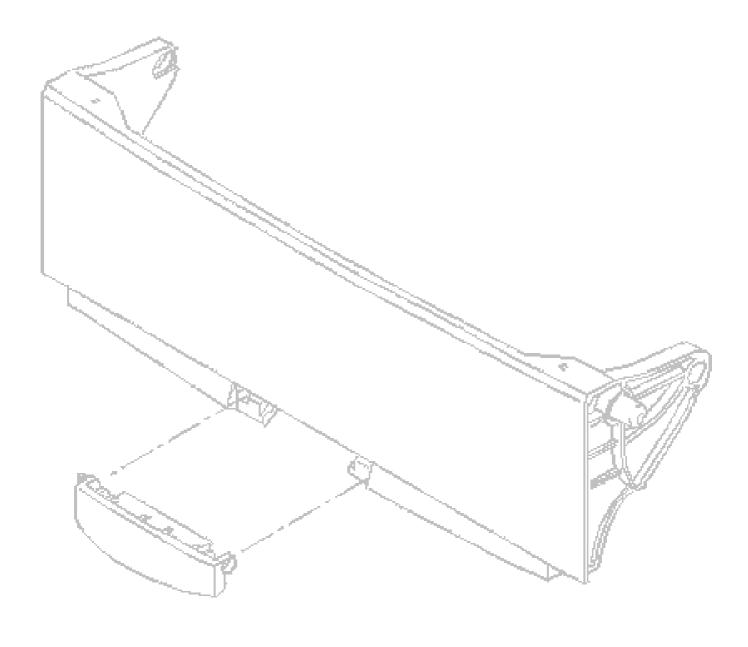


Main Assembly Locator



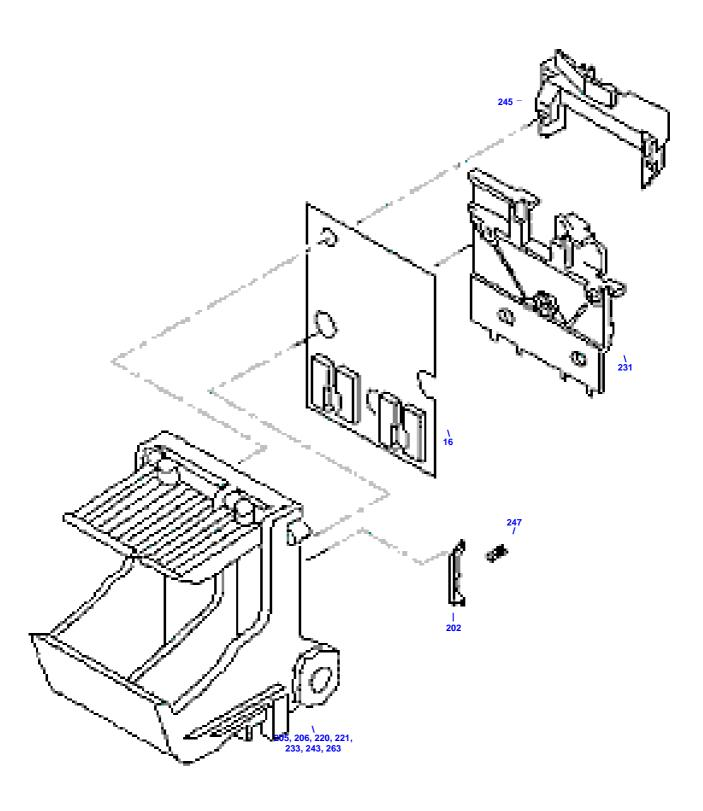
Access Door Assembly

Access Door Assembly -50



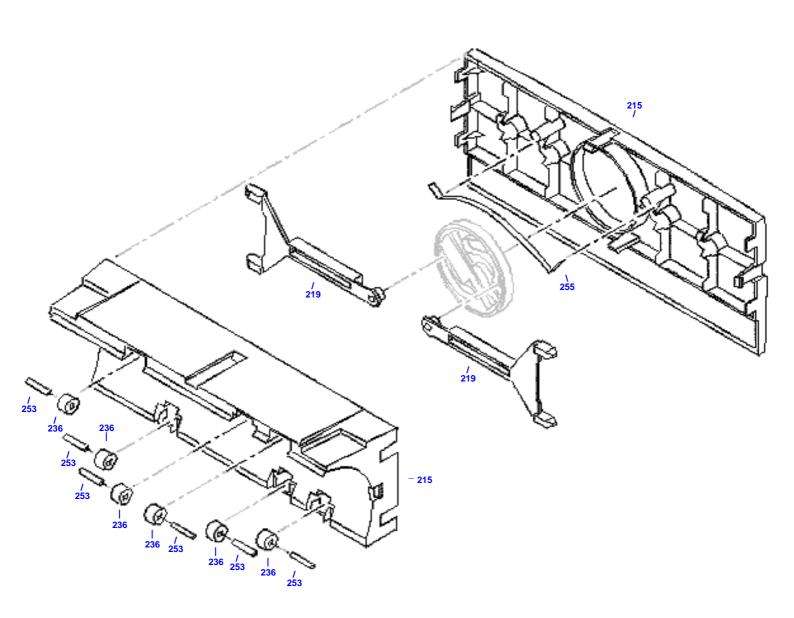


Carriage Assembly



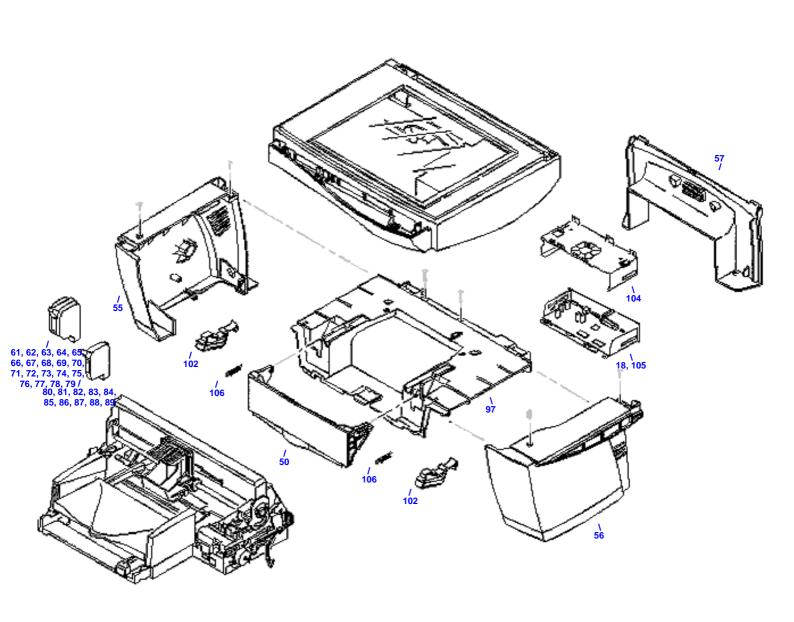
Cleanout Assembly

Cleanout Assembly -51

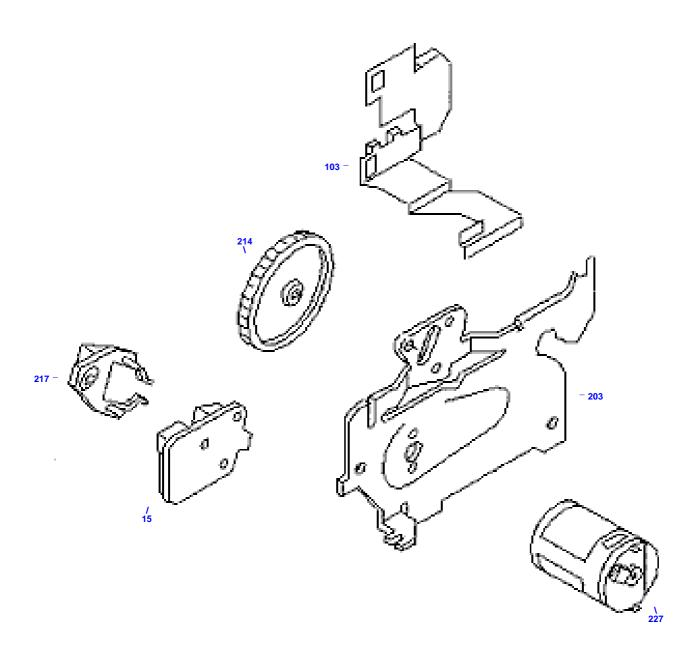




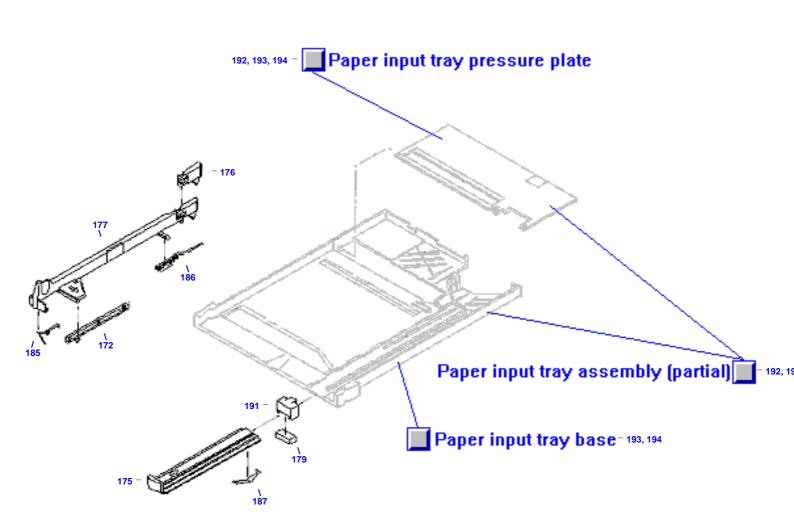
Internal Assemblies



Paper Drive Motor Assembly

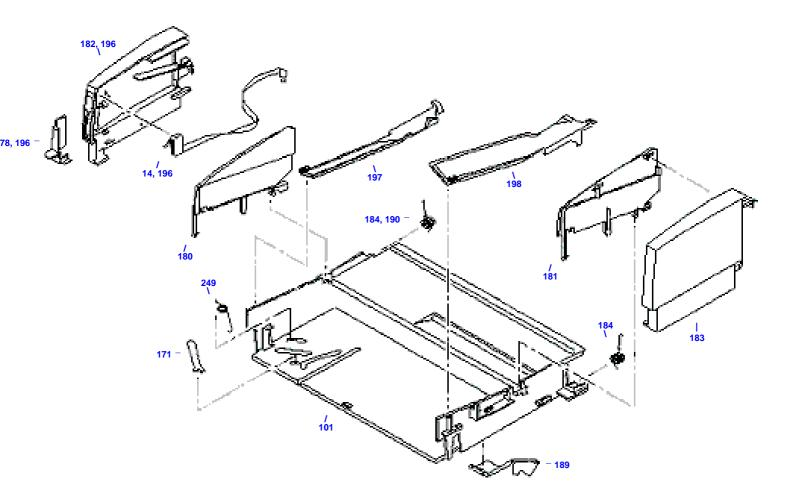


Paper Tray Assembly (1 of 2)



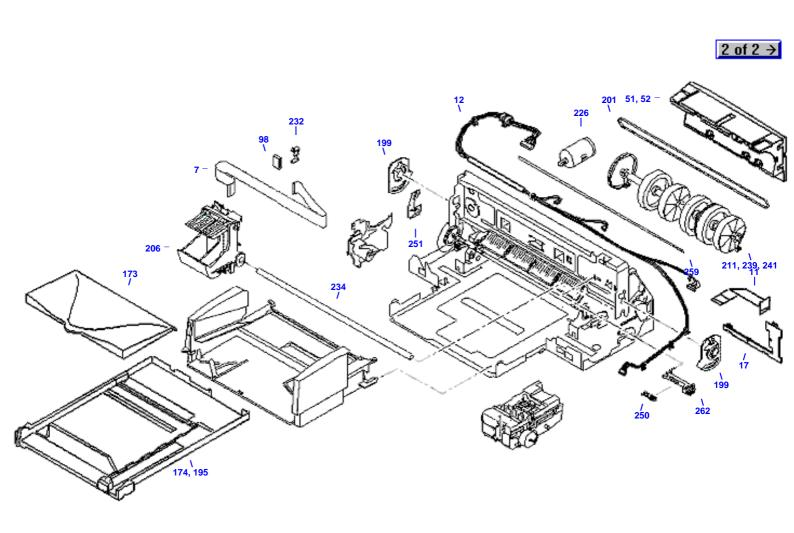


Paper Tray Assembly (2 of 2)

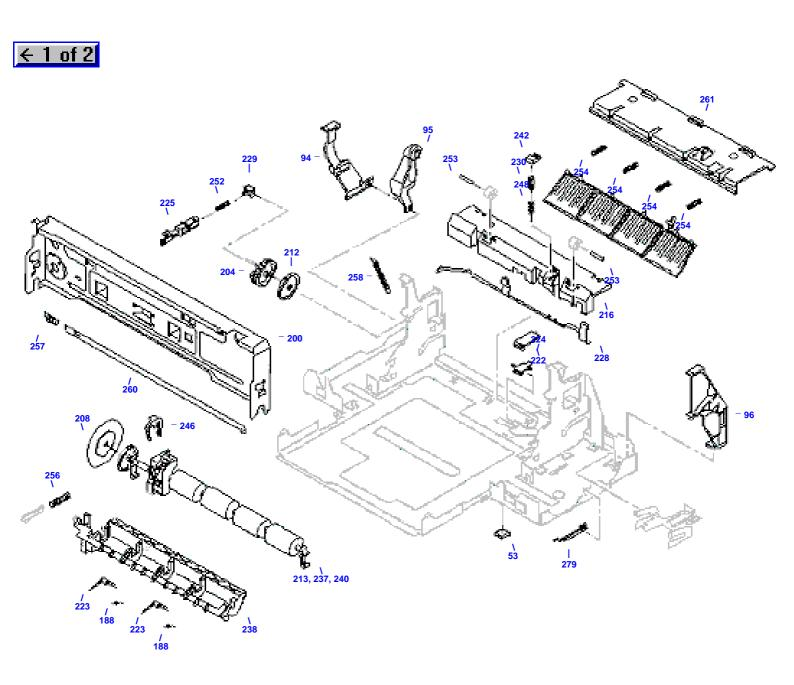




Printer Mechanism (1 of 2)



Printer Mechanism (2 of 2)

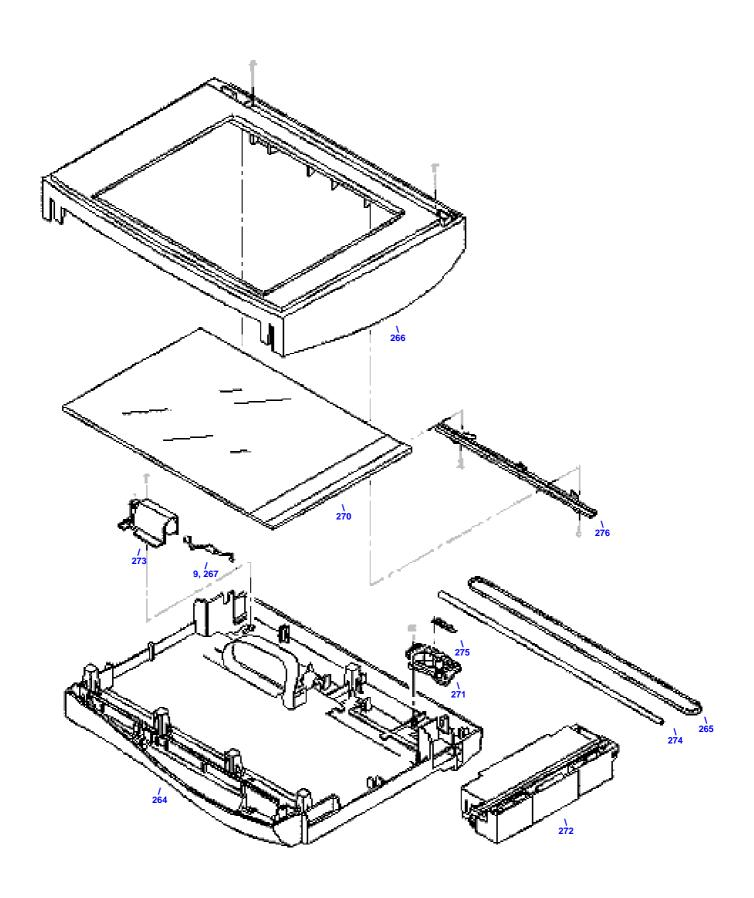


22



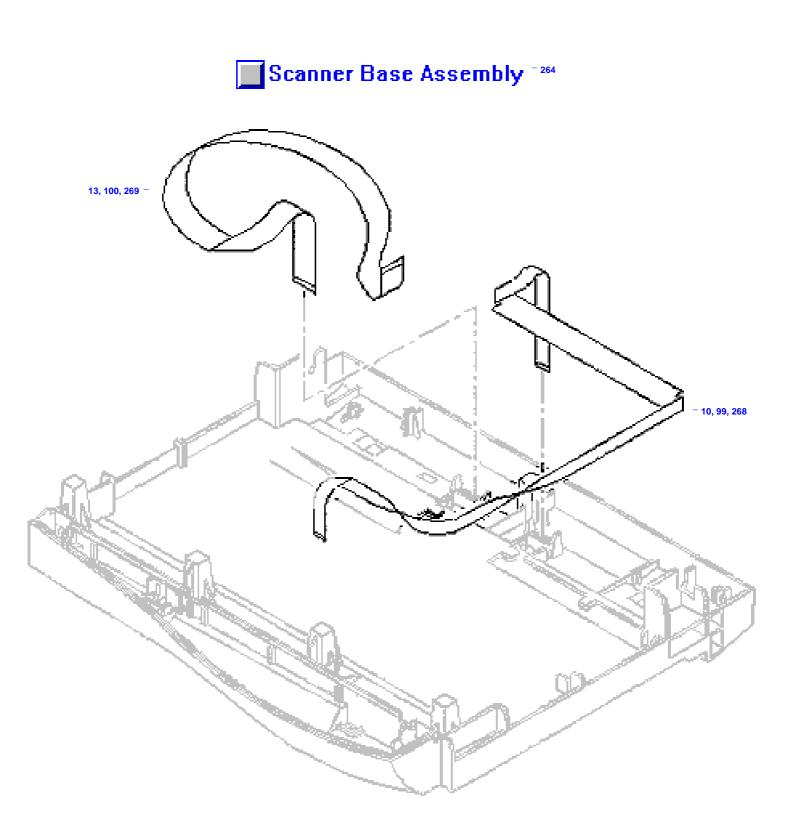
HP Parts Reference Guide™ www.hp.com/go/hpparts

Scanner Assembly



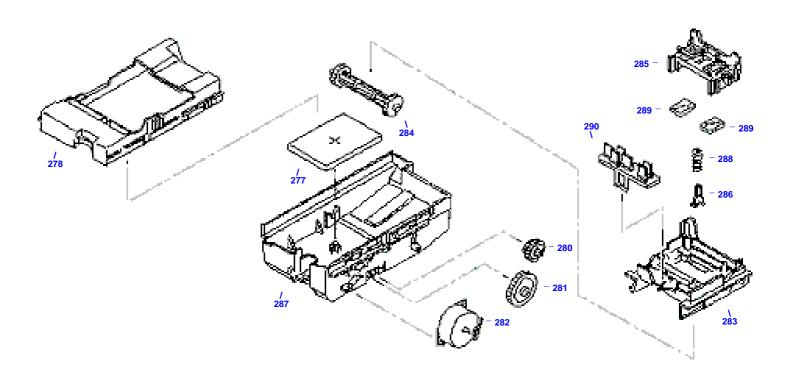


Scanner Base Assembly



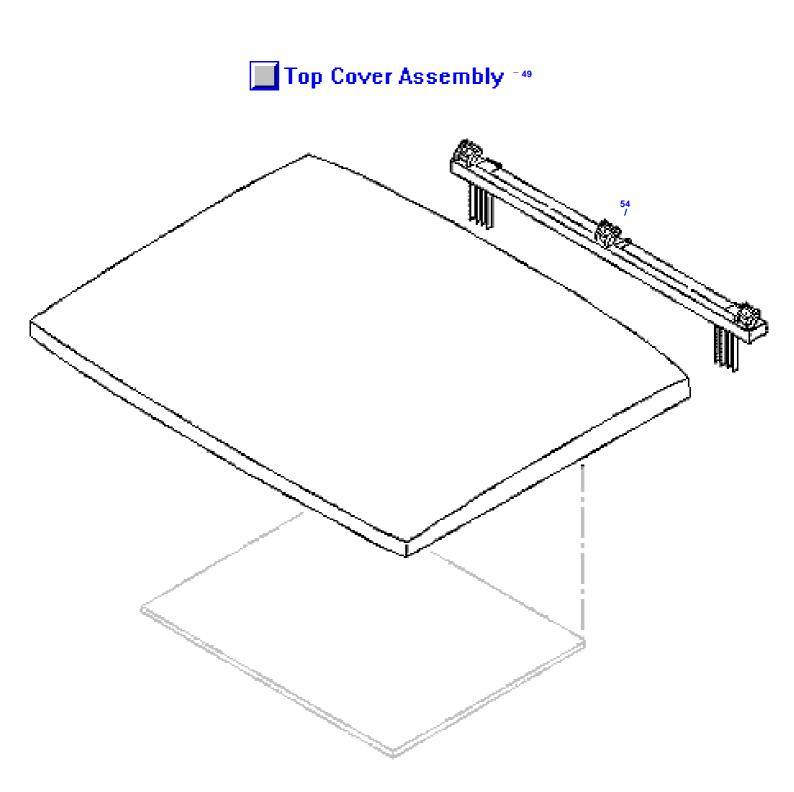


Service Station



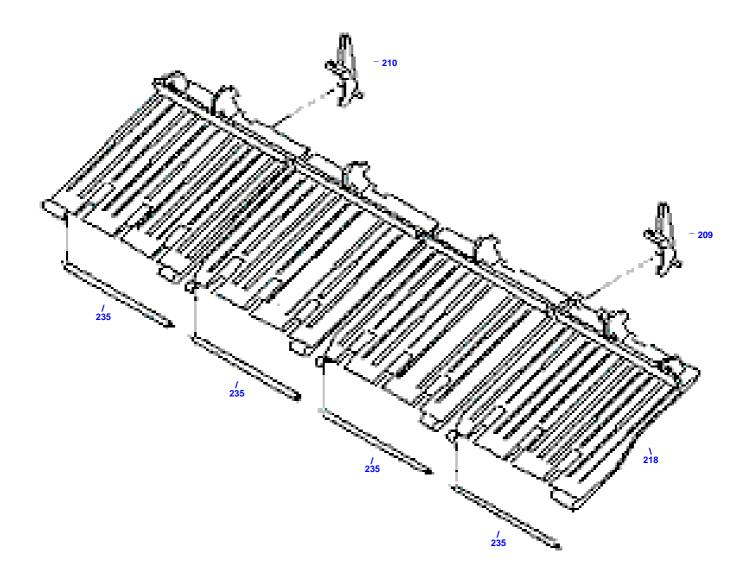


Top Cover Assembly



Upper Paper Guide Assembly







HP Parts Reference Guide

http://www.hp.com/go/parts

HP PartSurfer

http://partsurfer.hp.com

HP Parts Ordering Information

http://www.hp.com/go/hpparts

HP Parts Questions/Comments

http://partsurfer.hp.com/contactus.htm