

### **HP Parts Reference Guide™**

www.hp.com/go/hpparts

#### **Electronic Accessories**

Cable (Interface)

8120-8485 Universal Serial Bus (USB) interface cable - Type 'A' connector to type 'B' connector, 1.8m (6.0 ft) long
8121-0712 Universal serial bus (USB) interface cable - Type 'A' connector to type 'B' connector - 0.6m (24-inches) long

C2950A IEEE-1284 Bi-Tronics parallel cable - DB-25 (M) connector (type A) to 36 pin Centronics (M) connector (type B) - 2.0m

(6.6ft) long

5063-1256 New Part for C2950A

C2951A IEEE-1284 Bi-Tronics parallel cable - DB-25 (M) connector (type A) to 36 pin Centronics (M) connector (type B) - 3.0m

(9.8ft) long

Interface (Module)

J6042B JetDirect 250m print server/Internet connector - Has one RJ-45 connector - Provides 10Base-T and 100Base-TX

connection for printers with Low-end Input/Output (LIO) port

J6044A JetDirect 280m print server/Internet connector - Provides IEEE-802.11b Wi-Fi wireless connection for printers with Low-

end Input/Output (LIO) port

MPIPA330 Bluetooth wireless print server - Allows wireless communication to a printer - Attached directly to the IEEE 1284B

parallel port on the printer - Manufactured by MPI Tech and distributed by HP - For USA

Interface (Product)

J6035B HP JetDirect 175X external print server - Has on 4-pin USB connector and one RJ-45 LAN connector - Connects to the

printer via the USB port and the network via the LAN port

J6038A HP JetDirect 310X external print server - Fast Ethernet Internet connector for sharing network peripherals with USB

ports, in a 10/100 TX LAN environment - Has one USB printer port and one RJ-45 10/100 Base-TX connector

J6039B JetDirect 200m print server/Internet connector - Has one RJ-45 connector - Provides 10Base-T and 100Base-TX

connection for printers with Low-end Input/Output (LIO) port

J6061A JetDirect 380X external IEEE-802.11b (Wi-Fi) wireless print server - Connects to printer using Universal Serial Bus

(USB) cable

J6062A JetDirect WP110 IEEE 802.11b (Wi-Fi) wireless print server - Connects to printer using parallel printer port

Memory (DIMM)

C7842-67901 8MB, 100-pin SDRAM DIMM memory module C7843-67901 16MB, 100-pin SDRAM DIMM memory module C7845-67901 32MB, 100-pin SDRAM DIMM memory module Q1887-67901 64MB, 100-pin SDRAM DIMM memory module

**Memory (Product)** 

C7842A 8MB, 100-pin SDRAM DIMM memory module C7843A 16MB, 100-pin SDRAM DIMM memory module C7845A 32MB, 100-pin SDRAM DIMM memory module

Q1887A 64MB, 100-pin synchronous SDRAM DIMM memory module

**Module (Product)** 

C6502A HP IEEE 1284 parallel printer port module - Plugs into the LIO module slot - Comes standard with the LaserJet 1300

series printers

Tray

Q2485A Optional lower paper tray assembly - Provides additional 250 sheet input paper tray to the printer

#### **Electronics/Power Cords**

### Cable

23

RK2-0029-000CN Flex cable - Has two 14 pin (M) edge connectors - Connects between the laser/scanner assembly and the formatter PC

board

RM1-0563-000CN Scanner motor cable assembly - 4 pin (F) connector to 4-pin (F) connector - Connects between the laser/scanner

assembly and the formatter board



25

26

27

28

31

33

45

RA0-1035-000CN

## LaserJet 1300 series printer

# HP Parts Reference Guide™ www.hp.com/go/hpparts

the right side plate assembly

side of the paper feed guide assembly

#### ΕI

		, , , , , , , , , , , , , , , , , , , ,
ΞΙ	ectronics/Power C	ords
	Connector	
5	RM1-0529-000CN	Connector and holder assembly - To interconnect the optional lower paper tray to the printer - Mounts on the left side frame assembly
	Contact	
6	RM1-0542-000CN	E-label contact and holder assembly - Contacts the non-volatile memory in the toner cartridge - Mounts on the bottom of the laser/scanner support shelf
	Control Panel	
7	RM1-0549-000CN	Control panel assembly - Includes the 'Go' button and LED, 'Ready' LED, and 'Attention' LED mounted on the left front cover support - Mounts on the upper left corner of the left side plate
	Fan/Airflow Guide	
3	RM1-0547-000CN	Fan and airflow guide assembly - Mounts to the upper front on the right side plate assembly
	Laser/Scanner	
9	RM1-0524-000CN	Laser/scanner assembly - Mounts on top of the print structure frame
	Module (Product)	
	C6502A	HP IEEE 1284 parallel printer port module - Plugs into the LIO module slot - Comes standard with the LaserJet 1300 series printers
	Motor	
1	RK2-0062-000CN	DC stepper motor assembly - Drives all rollers amd fusing assembly via the gear train on the right side - Mounts on the inside rear of the right side plate assembly
	PC Board	
2	Q1890-60001	Formatter PC board assembly - Mounts to the left side frame assembly
3	RM1-0564-000CN	Engine control PC board - Control and power supply board for the printer (For 110V to 127V operation) - Includes the power cord connector and power switch - Mounts in the bottom of the printer
4	RM1-0565-000CN	Engine control PC board - Control and power supply board for the printer (For 220V to 240V operation) - Includes the power cord connector and power switch - Mounts in the bottom of the printer
	Power Cord	
	8120-6800	Power cord (Flint Gray) - 16 AWG, 2.3m (7.5ft) long - Has straight (F) receptacle (For 240V in Israel)
	8120-6809	Power cord (Dove Gray) - 2.3m (7.5ft) long - Has straight (F) receptacle (For 240V operation in the United Kingdom, Hong Kong, Singapore, Malaysia)
	8120-6811	Power cord (Flint Gray) - 17 AWG, 2.3m (7.5ft) long - Has straight (F) receptacle (For 220V in Europe, Saudi Arabia, South Africa, India, and Korea)
	8120-6812	Power cord (Flint Gray) - 18 AWG, 2.3m (7.5ft) long - Has straight (F) receptacle (For 120V in the USA, Canada, Mexico, Philippines, and Taiwan)
	8120-6813	Power cord (Flint Gray) - 17 AWG, 2.3m (7.5ft) long - Has straight (F) receptacle (For 220V in South Africa, Saudi Arabia, and India)
	8120-6814	Power cord (Flint Gray) - 17 AWG, 2.3m (7.5ft) long - Has straight (F) receptacle (For 220V in Denmark)
	8120-6815	Power cord (Flint Gray) - 17 AWG, 2.3m (7.5ft) long - Has straight (F) receptacle (For 220V in Switzerland)
	Sensor	
2	RM1-0572-000CN	Paper sensor PC board - Small board with optical flag sensor (Flag not included) - For sensing leading edge of paper - Mounts in the bottom right of the paper pick-up assembly
3	RM1-0574-000CN	Paper sensor PC board - Small board with optical flag sensor (Flag not included) - For sensing 'out of paper' in the paper tray - Mounts in the bottom left of the paper pick-up assembly
	Solenoid	
4	RH7-5315-000CN	24VDC Solenoid - Engages the pick-up roller gear/clutch assembly - Mounts on the right side plate assembly
	Spring	
5	RA0-1026-000CN	Torsion spring - Provides grounding connection to the toner cartridge (Photo sensitive drum) - Mounts on the inside of

© 2004 Hewlett-Packard

Torsion spring - Provides high voltage connection to the toner cartridge (developing cylinder) - Mounts on the left front



# HP Parts Reference Guide™ www.hp.com/go/hpparts

### **Electronics/Power Cords**

EIE	ectronics/Power Co	oras
	Spring	
47	RA0-1200-000CN	Torsion spring - Provides high voltage connection to the toner cartridge (primary charging roller) - Mounts on the left rear side of the paper feed guide assembly
48	RC1-1792-000CN	Torsion spring - Functions as an electrical connection between the engine control board and the transfer roller contact spring - Mounts in the lower right corner of the paper pick-up assembly
Ex	ternal Case Parts	
	Cover	
49	RC1-1821-000CN	Front cover - Lower front of printer - With opening for inserting the paper input tray assembly
50	RC1-1822-000CN	Right side cover assembly - Has molded-in air intake louvers
51	RC1-1823-000CN	Left side printer cover - Covers the USB and LIO port connectors (On the formatter board)
52	RM1-0544-000CN	Rear cover assembly - Includes rear cover and fold down face-up (or straight through) paper output tray (Tray is NOT sold separately)
53	RM1-0552-000CN	Top cover assembly - Has face-down paper output tray molded into it - Mounts to top of printer
	Door	
54	RM1-0543-000CN	Toner cartridge door - Fold down door used when accessing the toner cartridge - Mounts to the top of the front cover
	Foot	
55	RA0-1003-000CN	Rubber foot - Used for the rear feet on the bottom of printer - Mounts on the front bottom frame of the paper pick-up assembly (two used)
	Link	
56	RA0-1023-000CN	Connecting link - Connects between the sliding linkage on the left and right side plates and the toner cartridge access door (2 used)
	Pan	
57	RC1-1813-000CN	Support pan (case) for the engine controller PC board - Metal pan which also acts as part of the bottom of the printer
	Screw	
58	RY7-5082-000CN	Screw kit - Includes nine bags of different size screws - This is a complete set of screws for the LaserJet 1300 series printer
Fu	sing Assembly Pa	rts
	Delivery	
59	RM1-0556-020CN	Face-down delivery assembly - Includes the support frame, drive roller and gear, and the four spring loaded pressure rollers - Mounts in the upper rear of the fusing assembly
	Fusing Assembly	
60	RM1-0560-000CN	Fusing assembly - Bonds toner to paper with heat (For 100V to 120V operation) - Mounts in the upper rear of the printer
61	RM1-0561-000CN	Fusing assembly - Bonds toner to paper with heat (For 220V to 240V operation) - Mounts in the upper rear of the printer
	Gear	
62	RA0-1088-000CN	29 tooth gear - Mounts on the end of the pressure roller - Largest of the three gears on the fusing assembly
	Spring	
63	RA0-1090-000CN	Tension spring - Provides upward tension for the green release lever (2 used) - Mounts in the left and right rear corners of the fusing assembly
64	RA0-1099-000CN	Torsion spring - Provides a small amount of back pressure for the delivery sensor flag - mounts in the rear center of the fusing assembly
65	RA0-1115-000CN	Torsion spring - Provides pressure for the lower solid rollers on the face-down paper delivery assembly (2 used)
66	RA0-1116-000CN	Torsion spring - Provides pressure for the upper serrated rollers on the face-down paper delivery assembly (2 used)
67	RU5-2140-000CN	Compression spring - Provides downward pressure on each end of the fusing roller (2 used) - Mounts in the upper part of the fusing assembly



#### HP Parts Reference Guide™ www.hp.com/go/hpparts

#### **Other Accessories**

Ca	 u	46
	 	,-

Q2613-67901 Ultra-precise black toner cartridge (economy) - Will print approximately 2,500 pages based on a 5% print density

Q2613A Ultra-precise black toner cartridge (economy) - Will print approximately 2,500 pages based on a 5% print density

Q2613X Ultra-precise black toner cartridge (high capacity) - Will print approximately 4,000 pages based on a 5% print density

#### Cleaning Supplies

5090-3379 Toner cleaning cloth - Specially treated cloth for absorbing toner (1 per package) - Ideal for clening up toner spills

#### Film (Transparency)

92296T LaserJet printer transparency film - A size (8.5 x 11-inches) - 50 sheets per box
92296U LaserJet printer transparency film - A4 size (21.0cm x 29.7cm) - 50 sheets per box

#### Manual

5851-1468 LaserJet printer family paper specification guide
Q1334-90928 HP LaserJet 1300 and LaserJet 1150 service manual

#### **Other Internal Parts**

#### **Bracket**

76

78

79

80

81

82

83

84

85

87

88

89

90

91

RA0-1185-000CN Left side fuser bracket ('L' Shaped) - Provides mounting support for the fusing assembly - Mounts to the upper rear corner of the left side plate

RA0-1186-000CN Right side fuser bracket ('L' Shaped) - Provides mounting support for the fusing assembly - Mounts to the upper rear

corner of the right side plate

#### Fan/Airflow Guide

RM1-0547-000CN Fan and airflow guide assembly - Mounts to the upper front on the right side plate assembly

#### Gear

RA0-1176-000CN 69 tooth gear - Large gear with ribs and six small holes - Mounts on on a rod in the upper rear corner of the right side

plate

RC1-1755-000CN 41 tooth gear - Used to drive the optional lower paper tray - Mounts toward the bottom of the right side plate

#### Gear Assembly

RC1-1752-000CN 87 tooth / 23 tooth dual gear assembly - (Reduction gear) Drives the optional lower paper tray gear and the paper feed

roller gear - Mounts on the right side plate assembly

#### Guide

RM1-0546-000CN Front guide assembly - Ribbed plastic piece that runs the width of the printer - Mounts to the front of the left and right

side plates

#### Motor

RK2-0062-000CN DC stepper motor assembly - Drives all rollers amd fusing assembly via the gear train on the right side - Mounts on the

inside rear of the right side plate assembly

#### Plate

RM1-0527-000CN Right side plate assembly - Includes the right side plate, drive motor, most all drive gears, and cam levers - Does not

come with the pick-up roller solenoid or 69 tooth gear - Right side of the internal printer mechanism

Left plate assembly - Left side of internal printer mechanism - Plate that the formatter PC board mounts to

### Shield

RM1-0528-000CN

86 Q1334-00001 RFI shield - Metal plate that covers the formatter PC board

#### Spring

RA0-1006-000CN Tension spring - Provides tension for the floating gear holder (drive gear for the fusing assembly) - Mounts on the right

side plate assembly

RA0-1012-000CN Compression Spring - Grounds the pin in the toner cartridge drive gear - Mounts on the right side plate assembly

RA0-1026-000CN Torsion spring - Provides grounding connection to the toner cartridge (Photo sensitive drum) - Mounts on the inside of

the right side plate assembly

RA0-1035-000CN Torsion spring - Provides high voltage connection to the toner cartridge (developing cylinder) - Mounts on the left front

side of the paper feed guide assembly

RA0-1200-000CN Torsion spring - Provides high voltage connection to the toner cartridge (primary charging roller) - Mounts on the left rear

side of the paper feed guide assembly



RM1-0572-000CN

## LaserJet 1300 series printer

## HP Parts Reference Guide™

HP Parts Reference Guide™ www.hp.com/go/hpparts				
Ot	Other Internal Parts			
	Spring			
92	RA0-1212-000CN	Tensoin spring - Provides tension for the linkage which engages the toner cartridge drive gear - Mounts on the right side plate		
93	RC1-1765-000CN	Torsion spring - Mounts under the toner cartridge retainer arm on the rear of the left side plate		
94	RU5-2143-000CN	Tension Spring - Provides upward pressure on the linkage to swing the e-label contact assembly back when the toner cartridge access door is open		
Pa	per Path Parts			
	Delivery			
95	RM1-0556-020CN	Face-down delivery assembly - Includes the support frame, drive roller and gear, and the four spring loaded pressure rollers - Mounts in the upper rear of the fusing assembly		
	Guide			
96	RM1-0546-000CN	Front guide assembly - Ribbed plastic piece that runs the width of the printer - Mounts to the front of the left and right side plates		
	Paper Feeder			
97	RM1-0530-000CN	Paper feed guide assembly - Support structure for the tranfer roller - Black plastic frame with metal guide plates and the left high voltage contact springs for the toner cartridge - Mounts behind the paper pick-up assembly (below the toner cartridge)		
	Paper Pick-Up			
98	RM1-0531-000CN	Paper pick-up assembly - Includes the pick-up roller, paper feed roller assembly, separation pad, plastic housing and other associated parts - Mounts in the bottom of the printer		
	Roller			
99	RL1-0303-000CN	Paper Pickup Roller ('D' shaped roller) - Picks up media from the paper input tray - Clips in the holder on the paper pickup shaft		
100	RM1-0550-000CN	Transfer roller assembly - Transfers static charge to the media being printed on - Mounts in the top of the paper feed guide assembly		
Pa	per Pick-Up Assy	Parts		
	Foot			
101	RA0-1003-000CN	Rubber foot - Used for the rear feet on the bottom of printer - Mounts on the front bottom frame of the paper pick-up assembly (two used)		
	Gear Assembly			
102	RM1-0551-000CN	Gear/clutch assembly (Solenoid activiated) - Includes the two gear bodies and internal spring - Drives the pickup roller in the paper pickup assembly		
	Holder			
103	RG0-1019-000CN	Roller and holder assembly - Spring loaded roller in a black plastic holder assembly - Rolls against the paper feed roller (2 used) - Mounts on top of the paper pick-up assembly		
	Lift Plate			
104	RM1-0532-000CN	Lift plate assembly - Quartz Gray plastic plate with two Blue paper width adjusters - Mounts on the top front of the paper pick-up assembly		
	Pad			
105	RF0-1014-000CN	Separation pad assembly - Mounts on a spring loaded arm in the paper pick-up assembly		
	Paper Pick-Up			
106	RM1-0531-000CN	Paper pick-up assembly - Includes the pick-up roller, paper feed roller assembly, separation pad, plastic housing and other associated parts - Mounts in the bottom of the printer		
	Roller			
107	RL1-0303-000CN	Paper Pickup Roller ('D' shaped roller) - Picks up media from the paper input tray - Clips in the holder on the paper pickup shaft		
i	Soncor			

© 2004 Hewlett-Packard

Mounts in the bottom right of the paper pick-up assembly

Paper sensor PC board - Small board with optical flag sensor (Flag not included) - For sensing leading edge of paper -



## HP Parts Reference Guide™ www.hp.com/go/hpparts

### Paper Pick-Up Assy Parts

Se	ns	or

9	RM1-0574-000CN	Paper sensor PC board - Small board with optical flag sensor (Flag not included) - For sensing 'out of paper' in the	
		paper tray - Mounts in the bottom left of the paper pick-up assembly	

#### Shaft

109

113

114

115

110	RM1-0533-000CN	Paper pick-up shaft assembly - Includes the shaft, the two cams, pick-up roller holder, and end cap - Mounts in the
		paper pick-up assembly

#### **Spring**

111	RA0-1050-000CN	Compression spring - Clutch spring - Engages the center gear in the paper feed roller gear/clutch assembly - Mounts on the right side of the paper pick-up assembly
112	RA0-1060-000CN	Compression spring - Provides upward pressure for the separation pad assembly - Mounts in the paper pick-up

RA0-1060-000CN Compression spring - Provides upward pressure for the separation pad assembly - Mounts in the paper pick-up assembly

Compression Spring - Provides upward pressure for the rear of the lift plate assembly (2 Used) - Mounts on top of the paper pick-up assembly

RC1-1782-000CN Torsion spring - Provides a small amount of back pressure for the paper pick-up sensor flag - mounts in the bottom rear of the paper pick-up assembly

Torsion spring - Functions as an electrical connection between the engine control board and the transfer roller contact spring - Mounts in the lower right corner of the paper pick-up assembly

#### **Paper Tray Parts**

RA0-1061-000CN

RC1-1792-000CN

#### Cover

116	RM1-0544-000CN	Rear cover assembly - Includes rear cover and fold down face-up (or straight through) paper output tray (Tray is NOT sold separately)
117	RM1-0554-000CN	Paper tray cover assembly - Includes translucent blue plastic cover with blue plastic width adjustment guides for 'priority'

Paper tray cover assembly - Includes translucent blue plastic cover with blue plastic width adjustment guides for 'priority' paper input - Covers the LaserJet paper input tray

### Tray

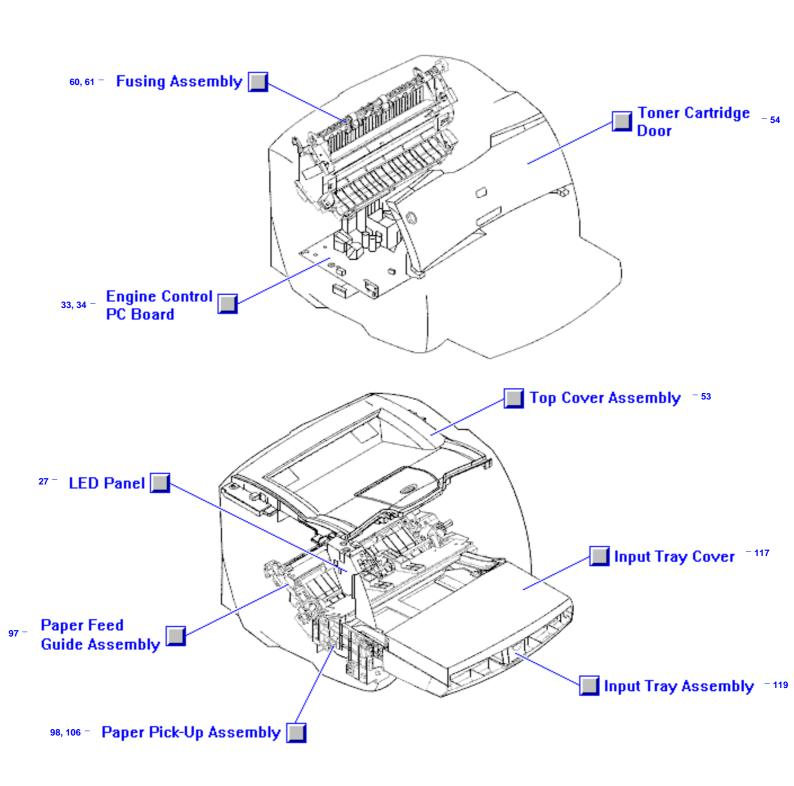
Q2485A Optional lower paper tray assembly - Provides additional 250 sheet input paper tray to the printer

#### Tray Assembly

RM1-0553-000CN Printer input paper tray assembly - Includes bottom tray, paper length adjustment lever, and extension arm

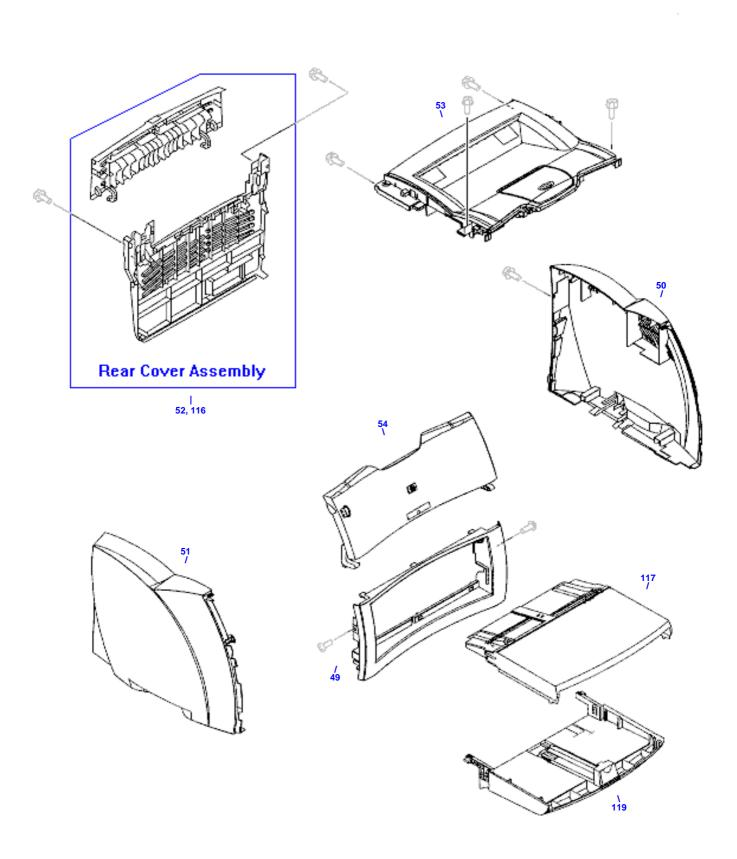


**Major Assembly Locator** 

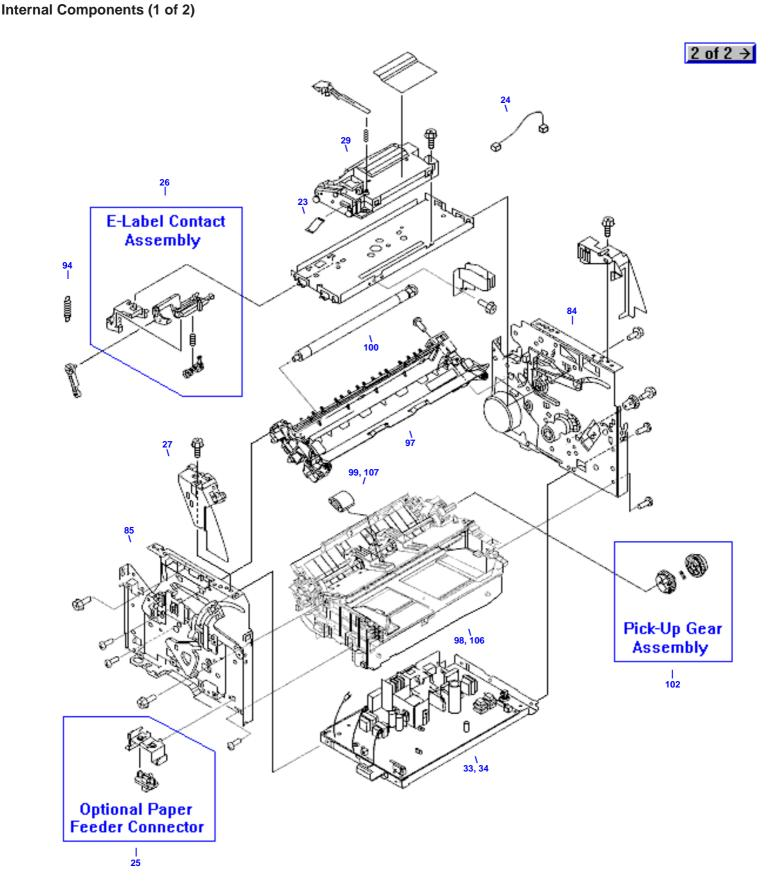




**External Covers** 

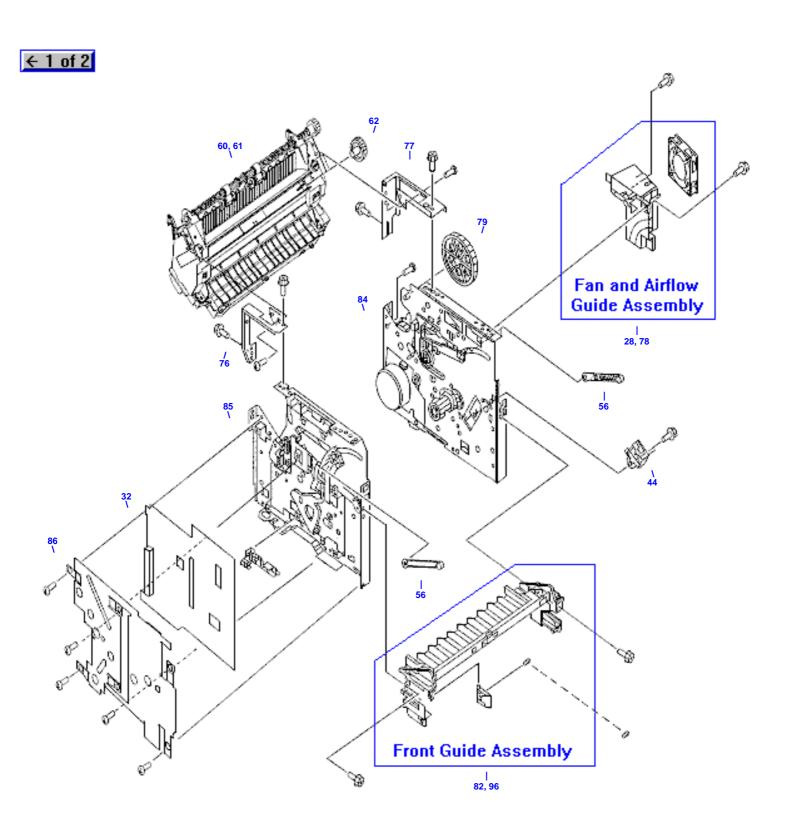






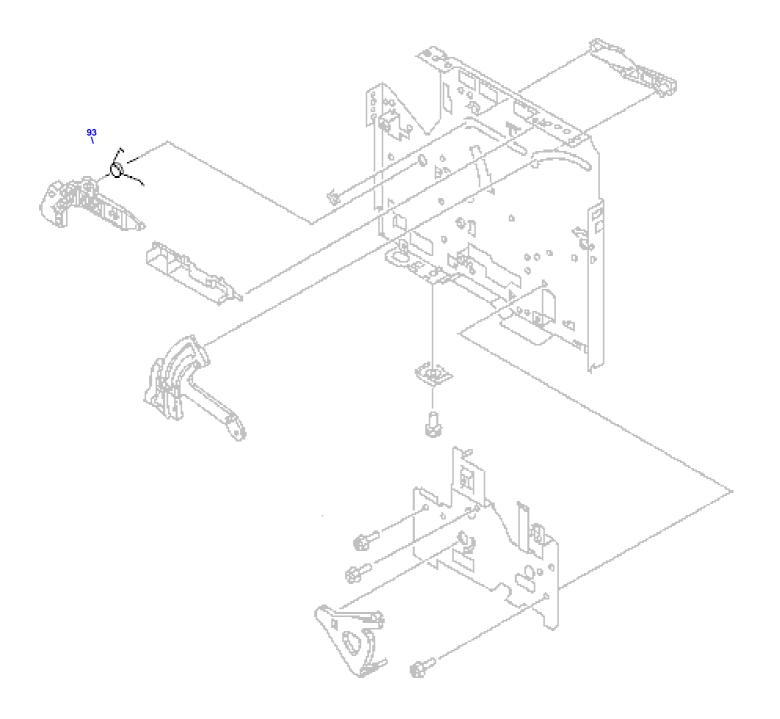


**Internal Components (2 of 2)** 



**Left Side Plate Assembly** 

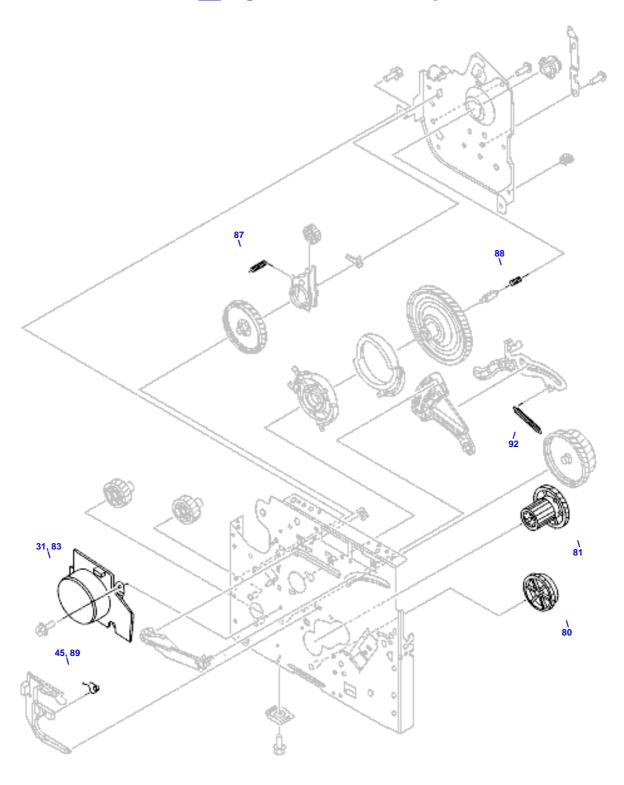
# Left Side Plate Assembly - \*\*



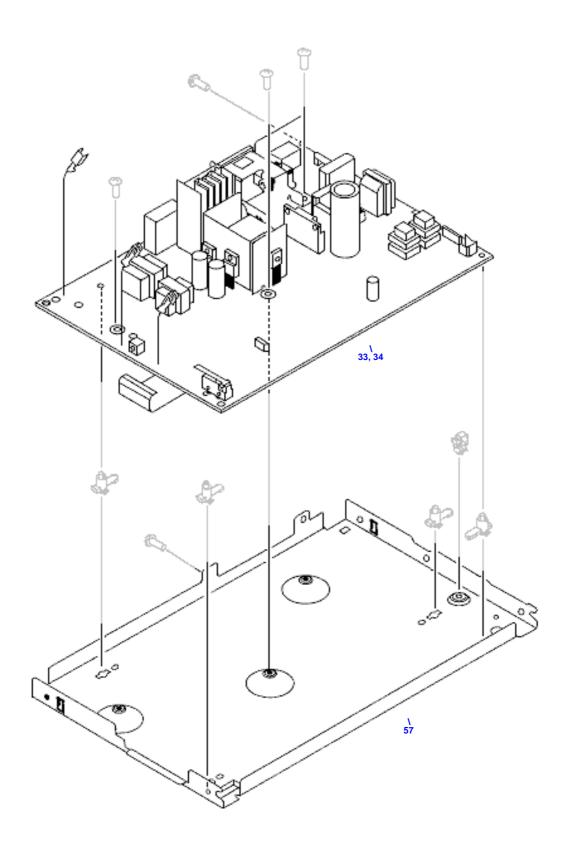


**Right Side Plate Assembly** 

## Right Side Plate Assembly -84

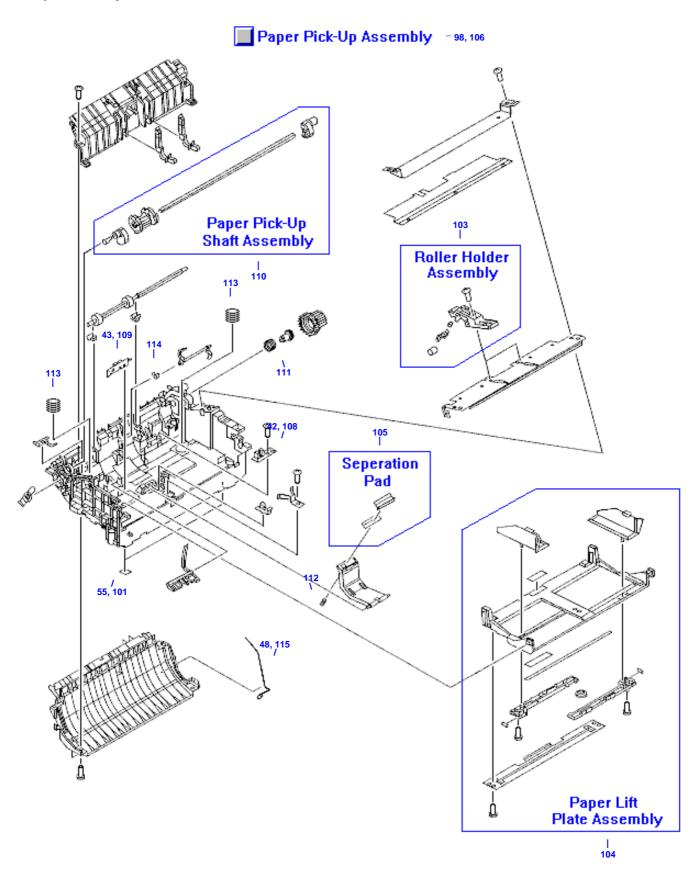


### **Engine Control Board and Related Parts**





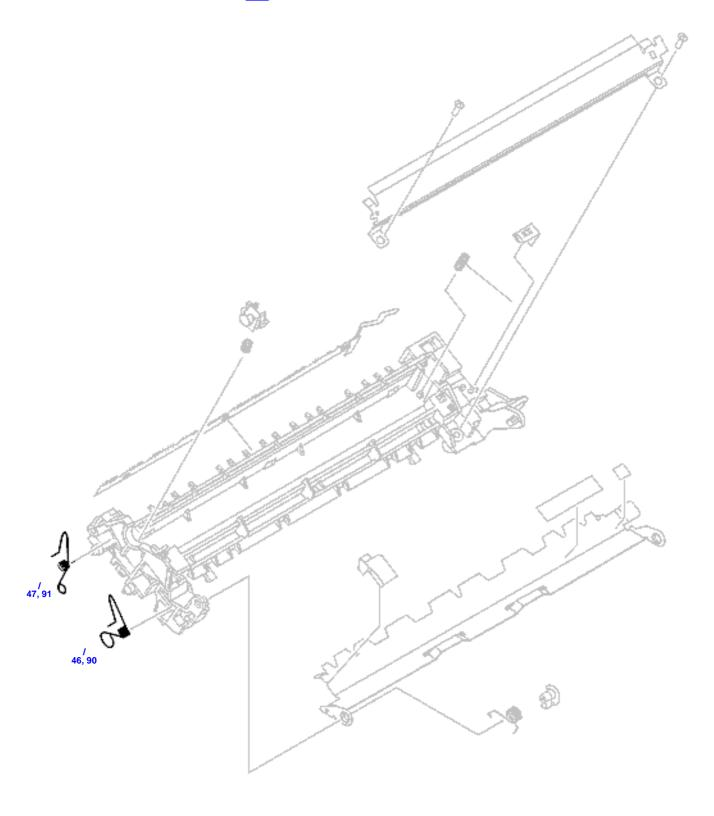
Paper Pick-Up Assembly





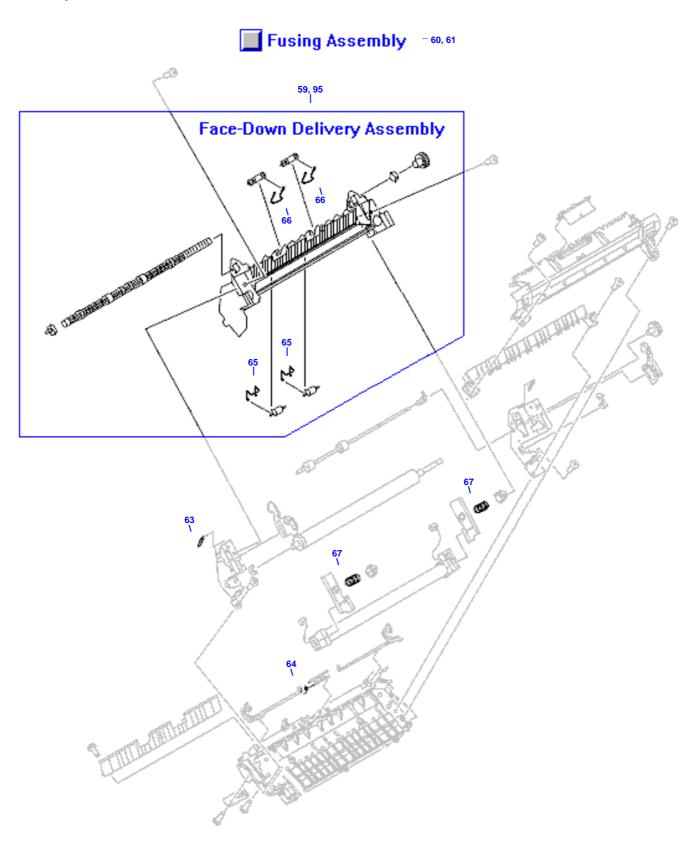
**Paper Feed Guide Assembly** 

## Paper Feed Guide Assembly -97





**Fusing Assembly** 





**Screw Kit** 



LaserJet 1300 Screw Kit - 58

# HP Parts Reference Guide™ www.hp.com/go/hpparts

### **HP Parts Reference Guide**

http://www.hp.com/go/parts

### **HP PartSurfer**

http://partsurfer.hp.com

### **HP Parts Ordering Information**

http://www.hp.com/go/hpparts

### **HP Parts Questions/Comments**

http://partsurfer.hp.com/contactus.htm